EBC2C ELECTRONIC BATCH CONTROLLER

AC powered totalizer, rate indicator, and batch controller

Cutout: 3.62" W x 1.77" H

<u>Mechanical</u>		
Cutout Dimensions:	3.62" W x 1.77" H (92 mm x 45 mm) DIN	
Outline Dimensions:	4.04" W x 2.19" H x 3.87" D	
	(103 mm x 56 mm x 98 mm)	
	3.60" (92 mm) maximum depth in panel	
Enclosure:	Engineered plastic with polyester front label	
Connectors:	Four removable user-friendly terminal blocks	
Input power		
Input Power:	85-265 VAC, 47-63 Hz, 20 VA	
External Fuse:	0.2 A, 250 VAC,	
Time Delay	(T200 mA, 250 V)	
Isolation Dielectric Strength:	2300 VAC	
Environmental		
Operating Environment:	Indoor use to 6562 ft (2000 m)	
Temperature:	Operating: 32°F to 122°F (0°C to 50°C)	
	Storage: -4°F to 158°F (-20°C to 70°C)	
Humidity:	0 to 85% RH, non-condensing	
Vibration:	2.5 g's, 30 to 200 Hz	
Shock:	30 g's, 11 msec half sine wave	
EMC:	Immunity to EN 50082-2 (Heavy Industrial)	
	Emissions to EN 50081-2 (Heavy Industrial)	
Front Panel:	NEMA 4X when mounted with gasket provided	
Approvals:	UL, cUL listed, CE compliant, Pollution Degree 2	
	Over voltage category II	



The EBC2C is an AC powered totalizer, rate indicator, and batch controller. It has both single relay output to a standard solenoid and dual relay output for use with dual valve batch control systems, dual stage solenoids, or bi-directional solenoids with auxiliary limit switches. A six character, red LED display shows totalizers and rate of flow and allows the user to program the unit using the tactile push buttons.

Programming mode includes five menus to set count factors, scaling factors, as well as the batch controller's preset outputs, counter presets, resets, and timers. The unit utilizes non-volatile memory, so your programming settings remain intact even in the event of a power loss.

Other features include:

Standard 1/8 DIN cut out
Both uni-directional and quadrature count
input
Scaleable solid state or contact count inputs
10 kHz max count input frequency
Front panel or remote reset
6 digit, LED display, 0.56" high characters
Rate indication
Two form-C relay outputs

UL, cUL listed, CE compliant

All wiring for the EBC2C is done to the rear of the counter with removable connectors. Four terminals include 85-265 VAC power supply; meter inputs from dry contact reed switches, opto-electric pulsers, and other pulse output devices; control inputs including programming lock; and relay / transistor outputs. Wiring diagrams are available upon request. Plant in Ocala, Florida.



Relay/Transistor outputs

Number:	2 relays
Relay Contact Type:	1 set form C per relay
Relay Contact Rating:	5A, 250 VAC or 30 VDC

Human interface

Display:	6 digits
Type:	0.56" high, seven segment, red LED

Data Retention

Memory Type:	EEPROM, no batteries required
Duration:	100 years

Count signal input/Count inhibit signal input

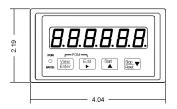
Sensor Type:	Sink or source, DIP switch selectable
Input Impedance:	4.75 Kohms to +5 VDC or 34.9 Kohms to
	ground
Thresholds:	High 3.5 to 28 VDC, low 0 to 1.9 VDC, for
	single ended signals
Magnetic Pickup Range:	50 mV p-p to 65 VRMS into 34.9 Kohms
Slow Response:	50 Hz max. (DIP switch 2 and/or 5 ON)
Fast Response:	10 kHz

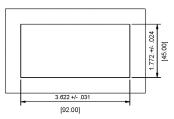
Control Inputs

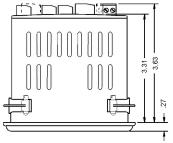
Sensor Type:	Sink only
Input Impedance:	4.75 Kohms to +5 VDC
Thresholds:	High 3.5 to 28 VDC, low 0 to 1.0 VDC
Response:	25 msec maximum (5V signal)

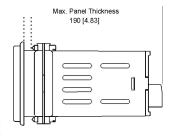
Accessory Power Output

Voltage:	12 VDC ±12%
Current:	75 mA max.
Protection:	Short circuit protected

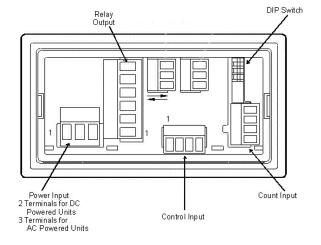








Rear Terminal Layout



Elster AMCO Water, Inc. PO Box 1852 Ocala, FL 34478-1852 United States

T +1 800 874 0890 F +1 352 368 1950

watermeters@us.elster.com www.elster.com

© 2007 by Elster. All rights reserved.

The company's policy is one of continuous product improvement and the right is reserved to modify the specifications contained herein without notice. These products have been manufactured with current technology and in accordance with applicable AWWA Standards.